Wine Industry Metrics - Winery Job Index - May 2016

Wines Vines Analytics

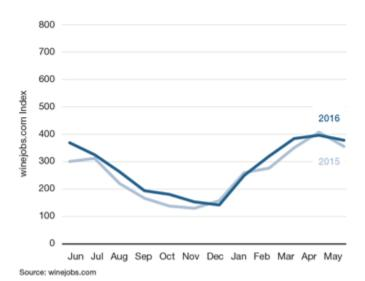
Winery Jobs Return to Growth Mode in May

Winery hiring activity got back into positive numbers in May, as the Winery Job Index rose 6% compared to May 2015, according to Winejobs.com. Hospitality job postings in May grew 30% from last May, and helped turn around April's negative growth. Sales and marketing jobs also grew in double digits while winemaker jobs were slightly negative in growth.

Willery 000			
Index »	Month	12 Months	
May 2016	379	278	
May 2015	351	253	

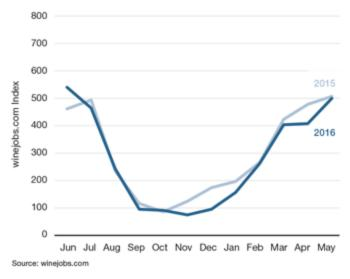
WINERY JOB INDEX

Winery Joh

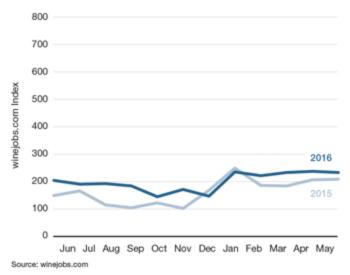


The Winery Job Index in May beat last May by 6%, making the third positive growth month this year.

WINEMAKING JOB SUBCATEGORY



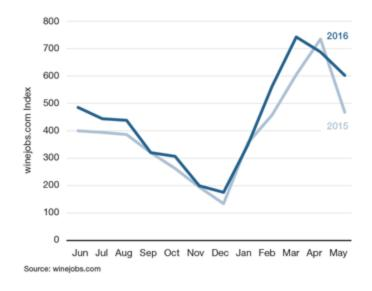
Job postings for winemakers, enologists, cellar, lab and production positions fell 1% short of last May's total.



SALES AND MARKETING JOB SUBCATEGORY

Winery hiring activity for sales and marketing jobs increased 12% in May, making the fourth month in a row of growth.

HOSPITALITY JOB SUBCATEGORY



Hospitality job activity went up by 30% in May from a year ago, due in part to unusually slow activity in May 2015.

866.453.9701 | 415.453.9700 | Fax: 415.453.2517 | 65 Mitchell Blvd., Ste. A San Rafael, CA 94903 info@winesandvines.com Copyright © 2001-2024 by Wine Communications Group, Inc. All Rights Reserved. No material may be reproduced without written permission of the Publisher.