# Wine Industry Metrics - Winery Job Index - September 2018

Wines Vines Analytics

#### Winery Hiring Rises 1% in September

Winery hiring was flat in September, with Winejobs.com's Winery Job Index up just 1% from a year earlier at 218. Winemaking positions experienced the greatest demand, rising 57% to an index reading of 161. General administration and other positions gained 44% to an index reading of 390 -- the highest of any subcategory. Direct-to-consumer positions saw the greatest decline, with demand dropping 21% to an index level of 343, followed by sales and marketing positions, down 14% to 148.

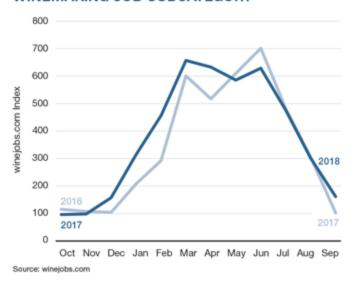
Winery Job			
Index »	Month	12 Months	
September 2018	218	336	
September 2017	216	314	

### **WINERY JOB INDEX**



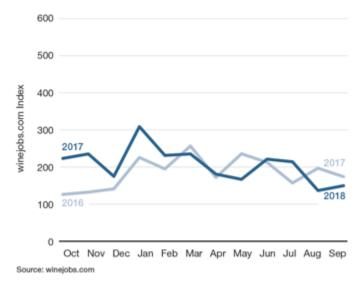
The Winery Job Index was 218 in September, up 1% from a year ago.

#### WINEMAKING JOB SUBCATEGORY



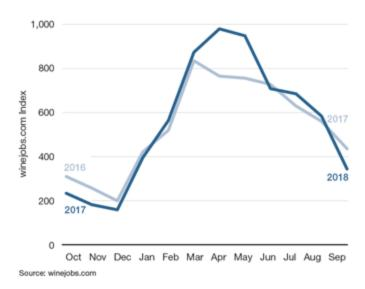
Demand for winemaking positions increased 57% in September versus a year earlier, with the subindex rising to 161.

## SALES AND MARKETING JOB SUBCATEGORY



Demand for sales and marketing positions fell 14% in September to a subindex level of just 148.

#### DIRECT-TO-CONSUMER JOB SUBCATEGORY



Demand for direct-to-consumer positions, including tasting room and retail staff, dropped 21% in September to a subindex level of 343.



866.453.9701 | 415.453.9700 | Fax: 415.453.2517 | 65 Mitchell Blvd., Ste. A San Rafael, CA 94903 info@winesandvines.com

info@winesandvines.com

Copyright © 2001-2024 by Wine Communications Group, Inc. All Rights Reserved.

No material may be reproduced without written permission of the Publisher.